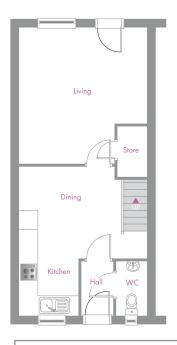
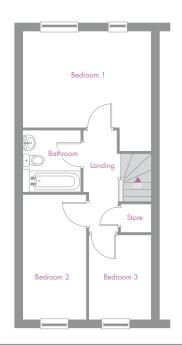
3 BEDROOM TERRACE HOUSE

Cambridge Road, Whetstone, LE8 6LF **Plots** 27, 28, 29, 30, 31, 39, 40, 41, 42 & 43



CGI Drawing of a typical terrace plot





Specification

- Fitted kitchen with oven, hob & extractor
- Bathroom with shower over bath
- Double glazed windows
- Carpets & flooring throughout
- Gas central heatingTurfed rear garden
- Parking
- NHBC warranty

 3 Bedroom Terrace House

 Kitchen/dining
 5.16m x 4.43m
 16'11" x 14'6"

 Living
 4.72m x 4.43m
 15'6" x 14'6"

 Bedroom 1
 4.43m x 3.34m
 14'6" x 10'11"

 Bedroom 2
 4.31m x 2.17m
 14'2" x 7'1"

 Bedroom 3
 2.92m x 2.14m
 9'7" x 7'0"

 Bathroom
 2.17m x 2.03m
 7'1" x 6'8"

Total Floor Area: 88.12m² - 948.53 sq.ft

Please note: All dimensions are taken from the widest and longest points of each room. Some properties will be 'handed' (mirror image) to floorplan shown.

For further details contact our sales team on:

0800 44 55 67

or email

sales@midlandheart.org.uk



Please note CGI's are for illustrative purposes only; external finishes including roof tile calcurs, brick, stone, render and landscaping may vary between plots. Properties may also be built "handed" (mirror image) of those illustrated. Mialand Heart reserves the right to alter and change certain aspects of a property — therefore it is recommended that you speak to a sales consultant for further details. All climensions are taken from the widest and languest points of each room; they are approximate and should not be used for carpet sizes, appliance spaces and furniture. These particulars do not form part of a contract or warranty.

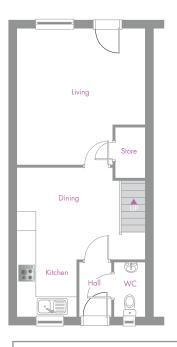
3 BEDROOM TERRACE HOUSE

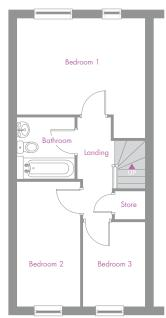
Cambridge Road, Whetstone, LE8 6LF

Plots 32, 33 & 34



CGI Drawing of a typical terrace plot





Specification

- Fitted kitchen with oven, hob & extractor
- Bathroom with shower over bath
- Double glazed windows
- Carpets & flooring throughout
- - Gas central heating
 - Turfed rear garden
 - Parking
 - NHBC warranty

3 Bedroom Terrace House Kitchen/dining | 5.16m x 4.43m | 16'11" x 14'6' 4.72m × 4.43m | 15'6" × 14'6" Living 4.43m × 3.34m | 14'6" × 10'11" Bedroom 1 4.31m × 2.17m | 14'2" × 7'1" Bedroom 2 Bedroom 3 $2.92 \text{m} \times 2.14 \text{m} | 9'7'' \times 7'0''$ Bathroom 2.17m x 2.03m | 7'1" x 6'8"

Total Floor Area: 88.12m² - 948.53 sq.ft

Please note: All dimensions are taken from the widest and longest points of each room. Some properties will be handed (mirror image) to floorplan shown.

> For further details contact our sales team on:

> > 0800 44 55 67

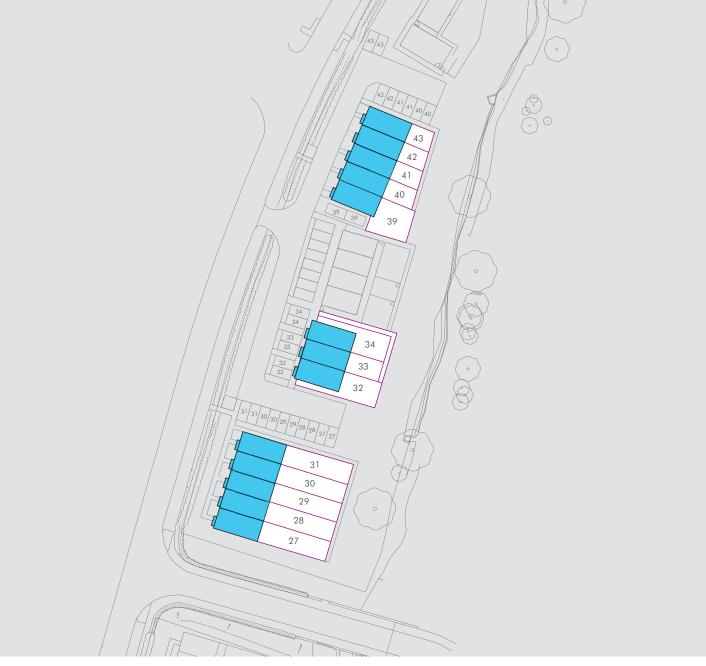
sales@midlandheart.org.uk



Please note CGI's are for illustrative purposes only; external finishes including roof tile colours, brick, stone, render and landscaping may vary between plots. Properties may also be built 'handed' (mirror image) of those illustrated. Midland Heart reserves the right to alter and change certain aspects of a property —therefore it is recommended that you speak to a sales consultant for further details. All almensions are taken from the widest and longest points of each room; they are approximate and should not be used for carpet sizes, appliance spaces and furniture. These particulars do not form part of a contract or warranty.

SITE PLANCambridge Road, Whetstone, LE8 6LF





Key	Housetype	Plot Number
	3 Bedroom Terrace House	27, 28, 29, 30, 31, 32, 33, 34, 39, 40, 41, 42 & 43

For further details contact our sales team on:

0800 44 55 67 or email: sales@midlandheart.org.uk



